

Home on the Range Bison Collage

You will need:

- Paper bag
- Construction paper or any colored paper
- Glue
- Scissors

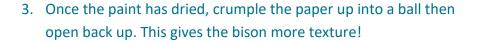
Optional:

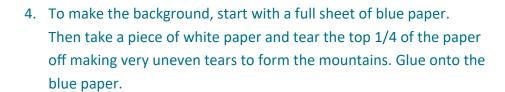
- Paint
- Yarn
- Chenille Sticks (pipe cleaners)

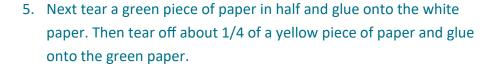


Directions:

- 1. Using the bison template, trace or draw the bison onto a piece of paper bag or construction paper and cut out.
- 2. Paint the head section a darker brown or just cut it out of a darker brown construction paper.



















Home on the Range Bison Collage

- 6. Optional: Paint clouds or grass. To get the grass effect, lightly paint orange paint over the yellow paper and use the non-brush end of a paintbrush to scratch out the grass.
- 7. Glue your bison onto your grassland!

